



# flowbel®

Tied Flanged Flexible Connector

### DATA SHEET

First Publication Date: 01/09/2020

Revision: ∨1 Revision Date:







Flowbel Tied Range Flanged Flexible Connector

The **flowbel** tied flexible connectors (bellows) are primarily for use in HVAC installations and are the perfect solution to absorb noise and vibration transference through pipework. Helping to prevent damage and undue downtime of equipment.

Tied relates to whether a rubber bellows is fitted with oval flanges and restraining tie bars (Tied)

Most rubber bellows are used on heating and chilled water systems. We offer an ethylene propylene diene monomer (EPDM) elastomer with a nylon reinforced body. EPDM exhibits excellent compatibility with hot and cold water.

For sizes 25mm to 300mm both Tied and Untied Units are suitable for a maximum operating pressure of 16bar (at ambient temperature). As with any other unrestrained expansion joint, rubber bellows will extend under pressure.

- Flanged PN16 BS4504
- EPDM Body
- Zinc Plated Carbon Steel Oval Flanges
- Nylon Cord Fabric with Steel Reinforcement
- Max Pressure: 16 Bar
- Working Temperature: -20°C to + 100°C



### MODELS, DIMENSIONS & ELECTRICAL

Flowbel Tied Range

Flanged Flexible Connector

| MODEL                             | L   | и   | D   | D1  | Н   | Ø-n    | Ø1-n | HD | DA  | Ext | Comp | Kgs  |
|-----------------------------------|-----|-----|-----|-----|-----|--------|------|----|-----|-----|------|------|
| flowbel 32mm PN16 Tied Flexibles  | 222 | 184 | 140 | 100 | 130 | 18-4   | 18-2 | 12 | 15° | 8   | 15   | 4.12 |
| flowbel 40mm PN16 Tied Flexibles  | 232 | 194 | 150 | 110 | 130 | 18 - 4 | 18-2 | 12 | 15° | 8   | 15   | 4.76 |
| flowbel 50mm PN16 Tied Flexibles  | 247 | 209 | 165 | 125 | 130 | 18-4   | 18-2 | 12 | 15° | 8   | 15   | 6.47 |
| flowbel 65mm PN16 Tied Flexibles  | 267 | 229 | 185 | 145 | 130 | 18-8   | 18-2 | 12 | 15° | 8   | 15   | 8.1  |
| flowbel 80mm PN16 Tied Flexibles  | 286 | 246 | 200 | 160 | 130 | 18-8   | 20-2 | 12 | 15° | 8   | 15   | 9.6  |
| flowbel 100mm PN16 Tied Flexibles | 306 | 266 | 220 | 180 | 130 | 18-8   | 20-2 | 12 | 15° | 8   | 15   | 10.8 |
| flowbel 125mm PN16 Tied Flexibles | 336 | 296 | 250 | 210 | 130 | 18-8   | 20-2 | 12 | 15° | 8   | 15   | 14.8 |
| flowbel 150mm PN16 Tied Flexibles | 371 | 331 | 285 | 240 | 130 | 22-8   | 20-2 | 12 | 15° | 8   | 15   | 17.1 |
| flowbel 200mm PN16 Tied Flexibles | 440 | 393 | 340 | 295 | 130 | 22-12  | 27-2 | 12 | 15° | 8   | 15   | 22.8 |
| flowbel 250mm PN16 Tied Flexibles | 505 | 458 | 405 | 355 | 130 | 26-12  | 27-2 | 12 | 15° | 8   | 15   | 34.0 |
| flowbel 300mm PN16 Tied Flexibles | 560 | 513 | 460 | 410 | 130 | 26-12  | 27-2 | 12 | 15° | 8   | 15   | 41.9 |

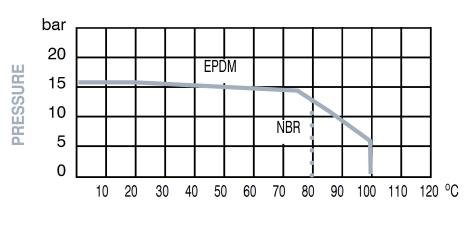
### **PERFORMANCE**



Flowbel Tied Range

Flanged Flexible Connector

#### **Pressure / Temperature**



**TEMPERATURE** 



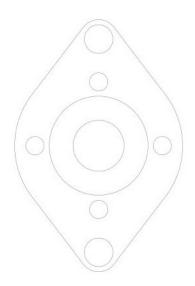




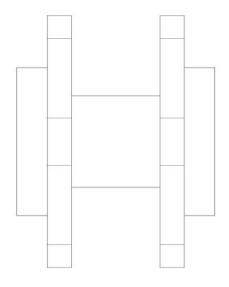
### DIMENSIONAL DRAWINGS &

## **SCHEMATICS**

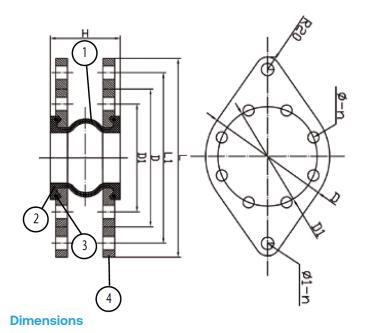
Flowbel Tied Range Flanged Flexible Connector



**FRONT VIEW** 



**SIDE VIEW** 









### **flow**zone<sup>®</sup>

MEMBERS AREA

This section of the **flow**tech® website holds information exclusively for members. Members will need to log in to gain access to these pages.

Our member's will be granted exclusive access to our technical resource library. Within this resource is a wide range of product information including data sheets, technical drawings, O&M Manuals and training videos



## **flow**care®

AFTER SALES SERVICE

At **flow**tech® we operate a network of Service Engineers located throughout the UK who are supported by our offices located in Greater Manchester. The distribution of engineers means that in the majority of cases we are less than 4 hours away from attending a customer call out.

We place great emphasis on providing technical back up to support our Service Engineers in resolving some difficult operational and technical issues. We pride ourselves on completing a project on time, within budget and never leaving a problem unresolved, or a customer waiting. This quality of service has made us the first choice for our customers.

FOR FURTHER INFORMATION OR ASSISTANCE

### contact us

Flowtech Water Solutions are experts in water services and water booster sets. We have continuously supplied a wide range of standard and custom products since being founded in 1996.

#### **MANUFACTURE & SUPPLY**

**TELEPHONE**: 0333 200 1756

EMAIL: info@flowtech.org.uk

#### **SERVICE & MAINTENANCE**

**TELEPHONE**: 0333 200 1813

**EMAIL:** service@flowtech.org.uk

WEBSITE: www.flowtech.org.uk

ADDRESS: Unit 1 Lock Flight Buildings, Wheatlea Industrial Estate,

Wigan, Greater Manchester WN3 6XP United Kingdom

