




# 

## DATA SHEET

First Publication Date: 01/09/2020 Revision: v1 Revision Date:





## PRODUCT OVERVIEW

**Flow**store Two Piece Cold Water storage Tanks



**Flowstore** WRAS Approved two piece cold water storage tanks manufactured from GRP materials. Suited for sites with access restrictions allowing large tanks to be carried through a doorway and providing a cost saving to a sectional tank.

Comprising an upper and lower section of equal height incorporating an external horizontal joint flange allowing the sections to be bolted together on site. All sealant and fixings for the joints and an assembly instruction sheet is supplied with the tank.

- Sizes available from 90 12000 litres nominal
- Fully WRAS approved
- Manufactured from highest quality GRP materials
- CFC free PU foam insulation completely encapsulated within the GRP laminate.
- Structual support provided by rolled hollow section steel with welded corner jointing
- 1000 litre nominal and over c/w access manway, removable lid 520x520mm opening
- 25mm Insulation
- 50mm Insulation upgrade option

# PRODUCT DETAILED OVERVIEW

**Flow**store Two Piece Cold Water Storage Tanks



## **Equilibrium Float Valve**

A wide selection of high flow equilibrium float valves in 1/2" to 4" WRAS approved




## Float Switch with Anchor Weight

The most universally used float switch in the world for the automation of pumps and storage tanks.



### **Screened Overflow**

Correctly sized screened overflows ensures new tanks comply with current water regulations



## **Tank Connector**

Flanged tank connectors provide a way of connecting to pipework and allow a secure seal to the wall of the tank.

**flowStore** Two Piece Cold Water Storage Tanks





# MODELS & DIMENSIONS

### **Flow**store Two Piece Cold Water Storage Tanks

MODEL	Nominal Capacity (litres)	Internal Dimmensions (mm)	External Dimensions (mm)		
	Imperial Configuration Tanks				
flowstore 90.2	90	610 x 305 x 510mm high	790 x 500 x 540mm high		
flowstore 160.2	160	760 x 460 x 460mm high	950 x 655 x 500mm high		
flowstore 225.2	225	610 x 610 x 610mm high	805 x 805 x 650mm high		
flowstore 340.2	340	915 x 610 x 610mm high	1090 x 785 x 645mm high		
flowstore 338.2	338	610 x 610 x 910mm high	805 x 805 x 935mm high		
flowstore 454.2	454	1067 x 610 x 710mm high	1255 x 805 x 745mm high		
flowstore 570.2	570	990 x 760 x 760mm high	1150 x 925 x 800mm high		
flowstore 650.2	650	1067 x 610 x 1000mm high	1255 x 805 x 1040mm high		
flowstore 680.2	680	1220 x 915 x 610mm high	1395 x 1090 x 655mm high		
flowstore 712.2	712	1090 x 860 x 760mm high	1278 x 1035 x 805mm high		
flowstore 909.2	909	1168 x 890 x 890mm high	1330 x 1050 x 930mm high		
<b>flow</b> store 1135.2	1135	1524 x 915 x 812mm high	1680 x 1080 x 905mm high		
<b>flow</b> store 1364.2	1364	1370 x 1092 x 915mm high	1570 x 1290 x 1008mm high		
<b>flow</b> store 1590.2	1590	1524 x 1143 x 915mm high	1700 x 1310 x 1008mm high		
<b>flow</b> store 1818.2	1818	1220 x 1220 x 1220mm high	1390 x 1390 x 1308mm high		
<b>flow</b> store 2272.2	2272	1828 x 1220 x 1016mm high	2020 x 1410 x 1110mm high		
<b>flow</b> store 2726.2	2726	1828 x 1220 x 1220mm high	2020 x 1410 x 1315mm high		
<b>flow</b> store 3185.2	3185	2440 x 1220 x 1070mm high	2610 x 1410 x 1165mm high		
flowstore 3636.2	3636	2440 x 1220 x 1220mm high	2610 x 1410 x 1315mm high		

# MODELS & DIMENSIONS

## **Flow**store Two Piece Cold Water Storage Tanks

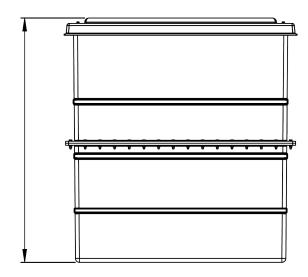
MODEL	Nominal Capacity (litres)	Internal Dimmensions (mm)	External Dimensions (mm)	
Metric Configuration Tanks				
flowstore 125.2	125	500 x 500 x 500mm high	690 x 690 x 535mm high	
flowstore 187.2	187	500 x 500 x 750mm high	690 x 690 x 785mm high	
flowstore 250.2	250	1000 x 500 x 500mm high	1180 x 680 x 540mm high	
flowstore 251.2	250	500 x 500 x 1000mm high	690 x 690 x 1035mm high	
flowstore 305.2	305	500 x 500 x 1220mm high	690 x 690 x 1255mm high	
flowstore 375.2	375	500 x 500 x 1500mm high	690 x 690 x 1535mm high	
flowstore 500.2	500	1000 x 1000 x 500mm high	1180 x 1180 x 540mm high	
flowstore 501.2	500	1000 x 500 x 1000mm high	1180 x 680 x 1040mm high	
flowstore 601.2	500	1000 x 500 x 1200mm high	1180 x 680 x 1240mm high	
flowstore 750.2	750	1500 x 1000 x 500mm high	1705 x 1205 x 540mm high	
flowstore 751.2	750	1000 x 1000 x 750mm high	1180 x 1180 x 790mm high	
flowstore 1000.2	1000	1000 x 1000 x 1000mm high	1180 x 1180 x 1095mm high	
flowstore 1050.2	1000	1500 x 500 x 1400mm high	1665 x 665 x 1453mm high	
flowstore 1125.2	1125	1500 x 500 x 1500mm high	1665 x 665 x 1553mm high	
flowstore 1220.2	1220	1000 x 1000 x 1220mm high	1180 x 1180 x 1315mm high	
flowstore 1500.2	1500	1500 x 1000 x 1000mm high	1705 x 1205 x 1095mm high	
flowstore 1501.2	1500	1000 x 1000 x 1500mm high	1180 x 1180 x 1595mm high	
flowstore 2000.2	2000	2000 x 1000 x 1000mm high	2205 x 1205 x 1095mm high	
flowstore 2001.2	2000	1000 x 1000 x 2000mm high	1180 x 1180 x 2095mm high	
flowstore 2250.2	2250	1500 x 1000 x 1500mm high	1705 x 1205 x 1595mm high	
flowstore 2501.2	2500	2000 x 1000 x 1250mm high	2205 x 1205 x 1345mm high	
flowstore 3000.2	3000	3000 x 1000 x 1000mm high	3205 x 1205 x 1095mm high	
flowstore 3001.2	3000	2000 x 1000 x 1500mm high	2205 x 1205 x 1595mm high	
flowstore 3750.2	3750	2500 x 1500 x 1000mm high	2695 x 1695 x 1095mm high	
flowstore 4000.2	4000	2000 x 2000 x 1000mm high	2195 x 2195 x 1095mm high	
flowstore 4001.2	4000	2000 x 1000 x 2000mm high	2195 x 1205 x 2095mm high	
flowstore 4500.2	4500	2500 x 1500 x 1200mm high	2695 x 1695 x 1295mm high	
flowstore 5000.2	5000	2500 x 2000 x 1000mm high	2695 x 2195 x 1095mm high	
flowstore 5625.2	5625	2500 x 1500 x 1500mm high	2695 x 1695 x 1595mm high	
flowstore 6000.2	6000	3000 x 2000 x 1000mm high	3195 x 2195 x 1095mm high	
flowstore 6001.2	6000	2000 x 2000 x 1500mm high	2195 x 2195 x 1595mm high	
flowstore 7500.2	7500	2500 x 2000 x 1500mm high	2695 x 2195 x 1595mm high	
flowstore 9000.2	9000	3000 x 2000 x 1500mm high	3195 x 2195 x 1595mm high	
<b>flow</b> store 12000.2	12000	3000 x 2000 x 2000mm high	3195 x 2195 x 2095mm high	

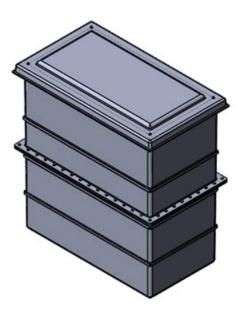
**flowStore** Two Piece Cold Water Storage Tanks

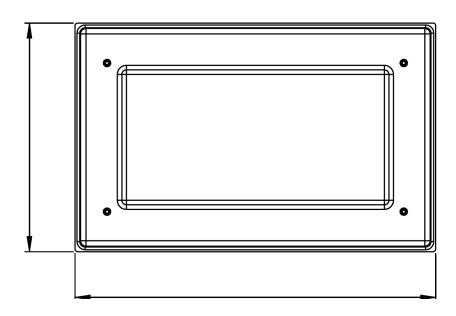




**Flow**store Two Piece Cold Water Storage Tanks











This section of the **flow**tech<sup>®</sup> website holds information exclusively for members. Members will need to log in to gain access to these pages.

Our member's will be granted exclusive access to our technical resource library. Within this resource is a wide range of product information including data sheets, technical drawings, O&M Manuals and training videos



## flowcare AFTER SALES SERVICE

At **flow**tech<sup>®</sup> we operate a network of Service Engineers located throughout the UK who are supported by our offices located in Greater Manchester. The distribution of engineers means that in the majority of cases we are less than 4 hours away from attending a customer call out.

We place great emphasis on providing technical back up to support our Service Engineers in resolving some difficult operational and technical issues. We pride ourselves on completing a project on time, within budget and never leaving a problem unresolved, or a customer waiting. This quality of service has made us the first choice for our customers.

#### FOR FURTHER INFORMATION OR ASSISTANCE

## contact us

Flowtech Water Solutions are experts in water services and water booster sets. We have continuously supplied a wide range of standard and custom products since being founded in 1996.

### **MANUFACTURE & SUPPLY**

**TELEPHONE**: 0333 200 1756 EMAIL: info@flowtech.org.uk **SERVICE & MAINTENANCE** 

**TELEPHONE**: 0333 200 1813 EMAIL: service@flowtech.org.uk

WEBSITE: www.flowtech.org.uk

ADDRESS : Unit 1 Lock Flight Buildings, Wheatlea Industrial Estate, Wigan, Greater Manchester WN3 6XP United Kingdom



IS0

9001 : 2015 REGISTERED