



# flowpac compact<sup>®</sup>

S.E Range Packaged Booster Sets

### DATA SHEET

First Publication Date: 01/09/2020

Revision: ∨¹ Revision Date:







configurations\*

One Piece

Two Piece

Three Piece

## PRODUCT **OVERVIEW**

Flowpac Compact S.E Range Packaged Booster Sets

**Flowpac** Compact S.E Packaged Booster Set range, offering space saving solutions for boosting water in large domestic and commercial premises. Standard tank sizes from 600 litres designed to fit through a standard doorway, to 3000 litres, these are available in AG, AA and AB (CAT 5) airgap configurations. with upto 3 pumps and a range of tank capacities.

Each unit is fully assembled and wired and tested prior to despatch to minimise the time taken on site for installation, especially important when the set is replacing an existing unit where down time must be kept to an absolute minimum so end users are not overly disrupted.

- 1, 2 or 3 pump options
- Suitable for a 1 phase 230 volt supply only
- Noise output <50 dBA</li>
- 600 3001 litre standard tank sizes
- AG, CAT 5 (AB) Fluid Category Protection (Available On Request)
- WRAS Approved water storage tank manufactured from GRP with 25mm insulation
- Low Water Level Protection
- Operation/error status signalling via LEC's and on screen alerts display
- Soft start for gradual start of the pump motor
- Complete with BMS Volt Free Contacts
- Flowvess ACV.H Expansion vessel with 5 Year Guarantee

### PRODUCT

## **DETAILED OVERVIEW**

Flowpac Compact S.E Range Packaged Booster Sets



#### **Float Switch**

Low water protection is fitted to prevent pump running dry in the event of a mains water interruption.



#### **LED Inverter**

S.MT discharge mounted variable speed drives, digital display of pressure, current, voltage and frequency.



#### **Overflow**

Screened Vent and Overflow with an easy access snap-lock maintenance port.



#### **GRP Tank**

Standard sizes available from 600 to 3000 litre complete with 25mm insulation and fitted with a float valve and copper float.



# MODELS, DIMENSIONS & ELECTRICAL **DATA**

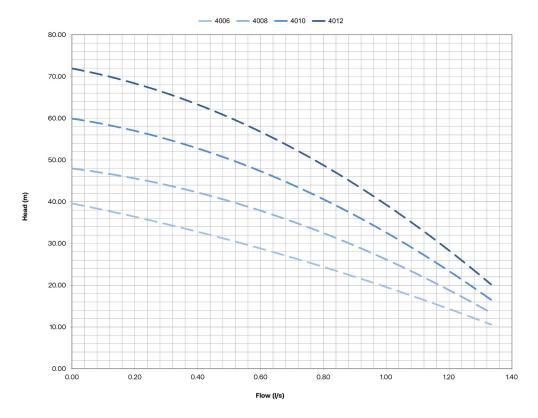
**Flow**pac Compact S.E Range Packaged Booster Sets

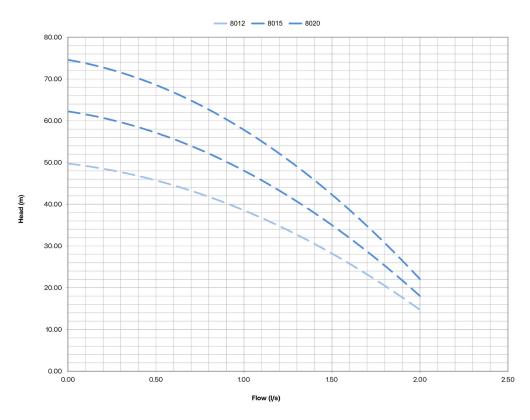
MODEL	Kw	F.L.C. AMPS	Outlet Connection BSP Male
flowpac Compact S.E **** 4006	0.45	3.8	1½"
flowpac Compact S.E **** 4008	0.60	4.3	1½"
flowpac Compact S.E **** 4010	0.75	5.7	1½"
flowpac Compact S.E **** 4012	0.90	6.8	1½"
flowpac Compact S.E **** 8012	0.90	6.4	2"
flowpac Compact S.E **** 8015	1.1	7.5	2"
flowpac Compact S.E **** 8020	1.5	6.1	2"

Tank Sizes	Tank Specification	Overall Dimensions L x W x H (mm)	Nominal Capacity (litres)
375	One piece GRP c/w 25mm Insulation *	610 x 670 x 1840 high	375
600	One piece GRP c/w 25mm Insulation *	1160 x 660 x 1735 high	600
1000	One piece GRP c/w 25mm Insulation *	1183 x 1183 x 1550 high	1000
1220	One piece GRP c/w 25mm Insulation *	1183 x 1183 x 1770 high	1220
1501	One piece GRP c/w 25mm Insulation *	1183 x 1183 x 2050 high	1500
1818	One piece GRP c/w 25mm Insulation *	1390 x 1390 x 1808mm	1818
2000	One piece GRP c/w 25mm Insulation *	2195 x 1195 x 1550 high	2000
2001	One piece GRP c/w 25mm Insulation *	1160 x 1160 x 2550 high	2000
2250	One piece GRP c/w 25mm Insulation *	1702 x 1202 x 2050 high	2250

## PERFORMANCE CURVE

# **DATA**

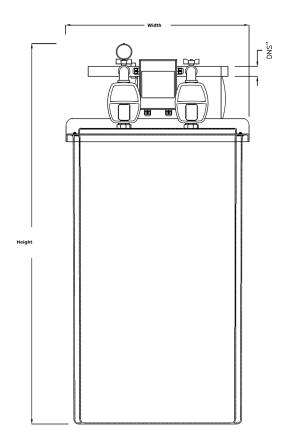


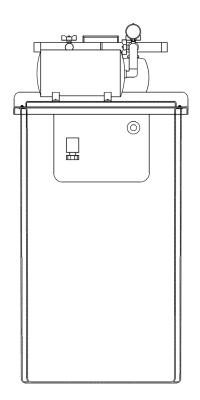


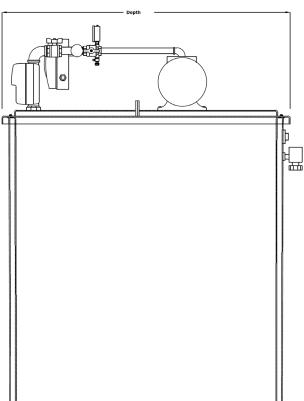


## DIMENSIONAL DRAWINGS &

# **SCHEMATICS**







Dimensions measured in mm - NOT TO SCALE



# **flow**zone<sup>®</sup>

MEMBERS AREA

This section of the **flow**tech® website holds information exclusively for members. Members will need to log in to gain access to these pages.

Our member's will be granted exclusive access to our technical resource library. Within this resource is a wide range of product information including data sheets, technical drawings, O&M Manuals and training videos



# **flow**care<sup>®</sup>

AFTER SALES SERVICE

At **flow**tech® we operate a network of Service Engineers located throughout the UK who are supported by our offices located in Greater Manchester. The distribution of engineers means that in the majority of cases we are less than 4 hours away from attending a customer call out.

We place great emphasis on providing technical back up to support our Service Engineers in resolving some difficult operational and technical issues. We pride ourselves on completing a project on time, within budget and never leaving a problem unresolved, or a customer waiting. This quality of service has made us the first choice for our customers.

FOR FURTHER INFORMATION OR ASSISTANCE

## contact us

Flowtech Water Solutions are experts in water services and water booster sets. We have continuously supplied a wide range of standard and custom products since being founded in 1996.

#### **MANUFACTURE & SUPPLY**

**TELEPHONE**: 0333 200 1756

EMAIL: info@flowtech.org.uk

#### **SERVICE & MAINTENANCE**

**TELEPHONE**: 0333 200 1813

**EMAIL**: service@flowtech.org.uk

WEBSITE: www.flowtech.org.uk

ADDRESS: Unit 1 Lock Flight Buildings, Wheatlea Industrial Estate,

Wigan, Greater Manchester WN3 6XP United Kingdom

